



LUXURY GRILL

Product Guide

A GRILL THAT HAS NO COMPROMISES









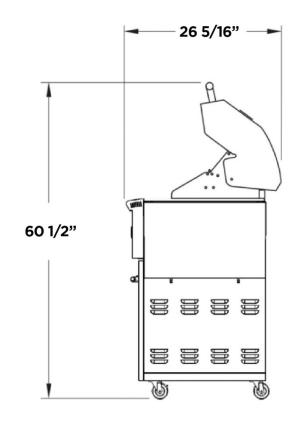
DIMENSIONS 36 INCH GRILL W/CART

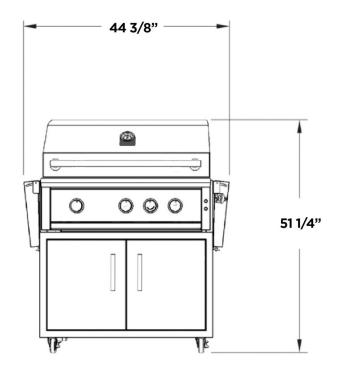
Width Open: 67"

Width Closed: 44 3/8" Depth Open: 26 5/16" Height Closed: 51 1/4" Height Open: 60 1/2"

IMPORTANT NOTE:

CARTS ARE SHIPPED
UNASSEMBLED IN A FLAT PACK.
ASSEMBLY REQUIRES SIMPLE
HAND TOOLS. TO LEARN MORE
ABOUT ASSEMBLY PLEASE SCAN
QR CODE ON FOLLOWING PAGE
OR VISIT OUR WEBSITE.

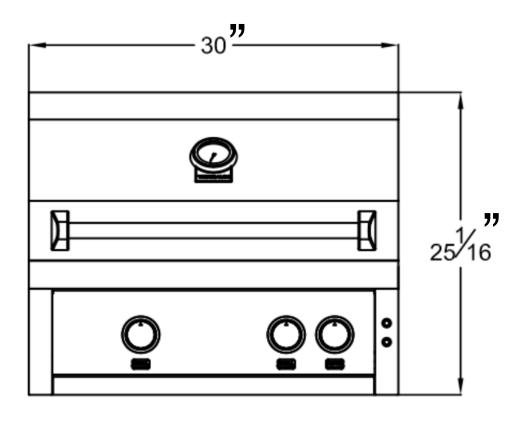


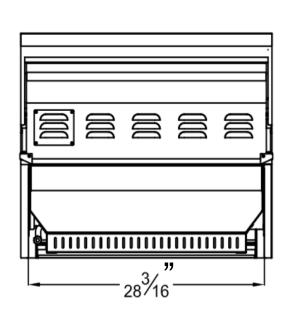


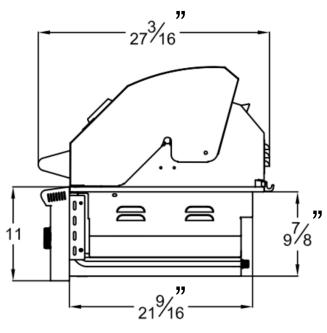


DIMENSIONS 30 INCH LUXURY GRILL

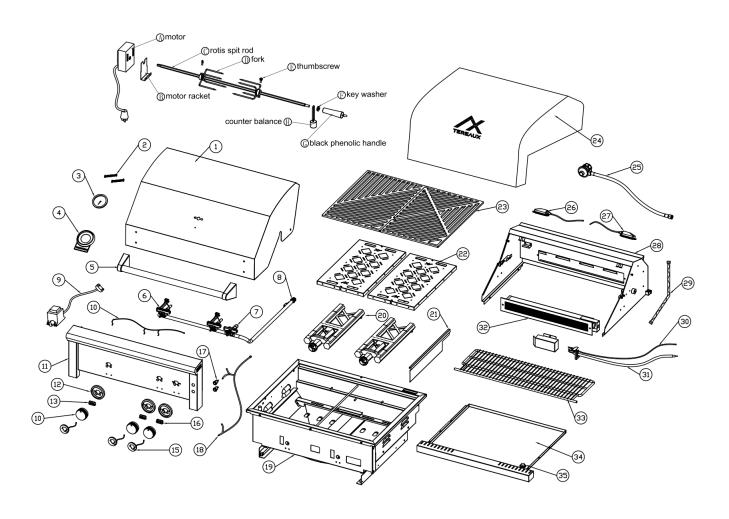
30 INCH LUXURY GRILL

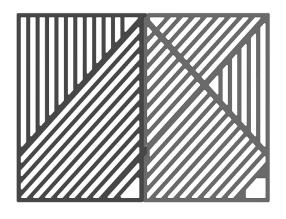






30 INCH LUXURY GRILL





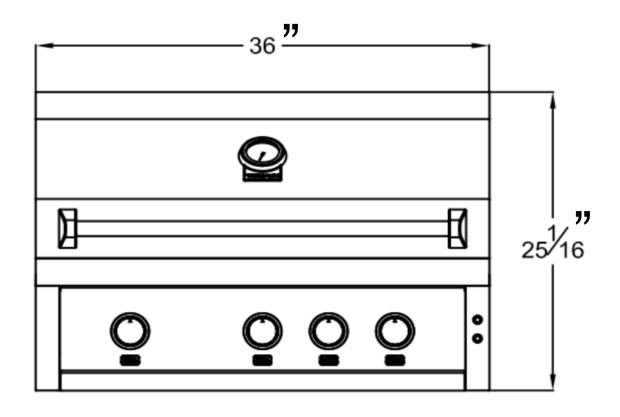
Featuring two professional grade, interlocking 5/16" 304 stainless steel cooking grates.

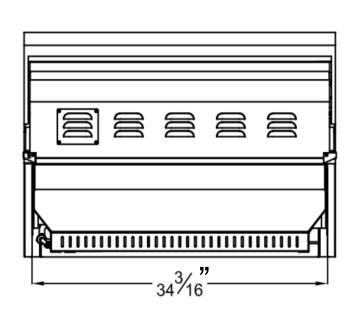
*Note orientation, grates designed to fit together as Tereaux logo

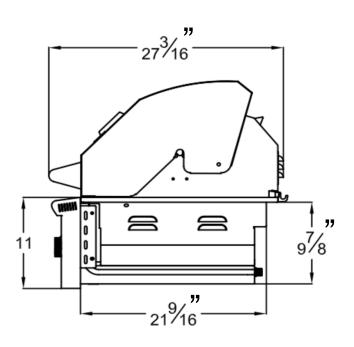


DIMENSIONS 36 INCH LUXURY GRILL

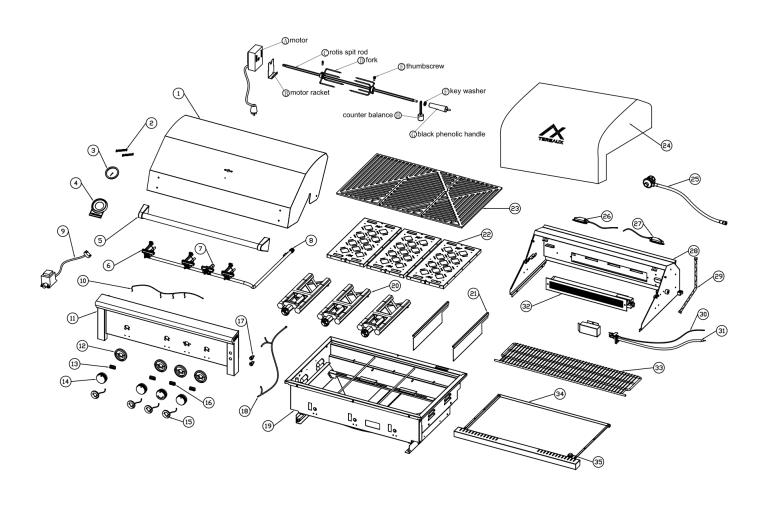
36 INCH LUXURY GRILL

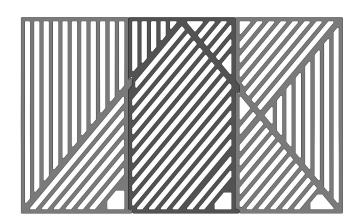






36 INCH LUXURY GRILL





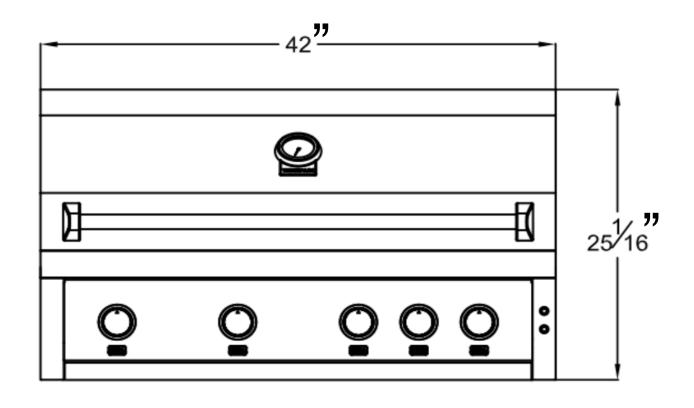
Featuring three professional grade, interlocking 5/16" 304 stainless steel cooking grates.

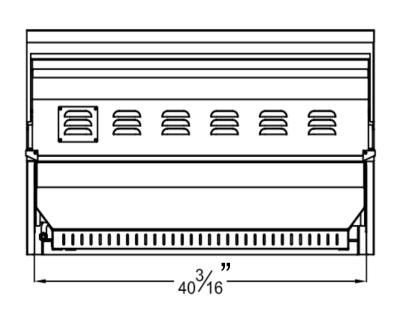
*Note orientation, grates designed to fit together as Tereaux logo

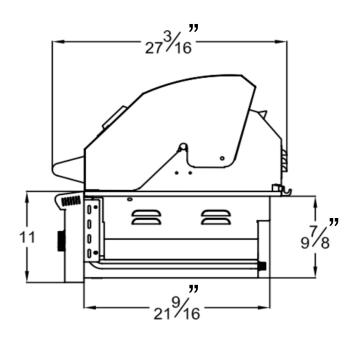


DIMENSIONS 42 INCH LUXURY GRILL

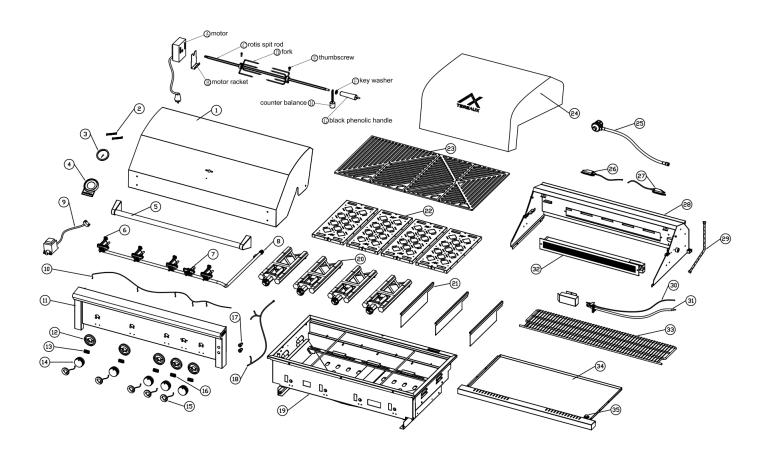
42 INCH LUXURY GRILL

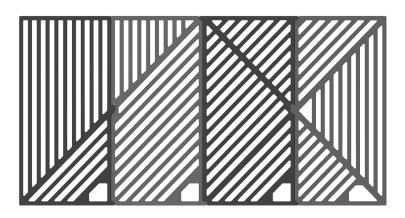






42 INCH LUXURY GRILL





Featuring four professional grade, interlocking 5/16" 304 stainless steel cooking grates.

*Note orientation, grates designed to fit together as Tereaux logo



PRODUCT INFO PARTS KEY FOR BLOWOUT

	Luxury Grill Blowout Diagram		NG Conversion Kit (Packaged in LP Grill)	
1	Hood	1	2.26 Main Burner Nozzle	
2	Hood Spring	2	1.5 Rear Burner Nozzle	
3	Temperature Gauge	3	Power Switch	
4	Temperature Gauge Bezel	4	Halogen Lamp Bulb	
5	Hood Handle			
6	Main Valve			
7	Rear Valve	LP Conversion Kith (Packaged in NG Grill)		
8	Gas Manifold			
9	60W Transformer	1	1.4 Main Burner Nozzle	
10	LED Wire	2	1.1 Rear Burner Nozzle	
11	Control Panel	3	Power Switch	
12	Knob Bezel	4	Halogen Lamp Bulb	
13	Grill Label	5	NG to LP Connector	
14	Knob			
15	LED			
16	Rotis Label			
17	Power Switch			
18	Main Wire			
19	Firebox			
20	Main Burner			
21	Seperator Plate			
22	Ceramic Flame Tamer			
23	Cooking Grate			
24	Rain Cover			
25	LP Regulator			
26	Halogen Lamp (Long Wire)			
27	Halogen Lamp (Short Wire)			
28	Back Cover			
29	Corrugated Pipe			
30	Thermocouple			
31	Ignitor Pin			
32	Rear Burner			
33	Warming Rack			
34	Drip Tray			
35	Drip Tray Plug			

For more details on registration, installation, features, how to videos and questions, please scan this QR code for more product specific information or visit www.Tereaux.com and go to the product page.





WWW.TEREAUX.COM







TERRA/EARTH EAUX/WATER



